3MPSD Technical Content**Review Summary**

Project Title: PSD - 8246 UI

Details of Request:

Technical Content Contact:	Miranda De la Victoria
Today's Date:	1/3/2023
Date Needed:	2023-01-06
Requestor:	Liz Brooks
Canada Use Pre-Approval:	-
Collaborative Review:	
Management Review:	Scott Larson
Legal Review:	Lisa Brihn

Content Summary:

Portfolio:	Respiratory
Region:	USAC, LATAM
Audience:	External
Asset Type:	Instructions
Translations Needed:	

Additional Comments:

Changes marked

98-0060-0124-6/<u>3</u>2

Activity Summary for 8246 R95 Particulate Respirator with Nuisance AG User Instructions

Initials	Date	Comments
ЛН	11/21/2016	Rev 2: Made many changes, including OH&ESD to PSD, update website, include other substance-specific in Do Not Use For, update inspection procedure, add number 8 in use limitations, add shelf life info, etc.
<u>EB</u>	12/13/2022	Updated Use For language, removed biological particles section, updated inspection language, added aluminum noseclip warning language.

8246 Particulate Respirator R95

Nuisance level acid gas relief* User Instructions (Keep these instructions for reference)

*3M recommended for relief against nuisance levels of acid gases. Nuisance level acid gas refers to concentrations not exceeding the United States (U.S.) Occupational Safety and Health Administration (OSHA) Permissible Exposure Level (PEL) or applicable government occupational exposure limits, whichever is lower.

98-0060-0124-6/<u>3</u>2



AWARNING

This respirator helps protect against certain particles. **Misuse may result in sickness or death.** For correct use, consult supervisor and these *User Instructions*, or call 3M in U.S.A., 1-800-247-3941. In Canada, call Technical Service at 1-800-267-4414. In Mexico, call 01-800-120-3636.

This product contains a small portion of exposed aluminum. It may present a risk in an explosion protected area or any area where sparks created by contact of the aluminum with rusty iron might cause a hazard.

IMPORTANT

Before use, wearer must read and understand these User Instructions. Keep these instructions for reference.

Use For

Particles such as those from processing minerals, coal, iron ore, cotton, flour, and certain other substances. Liquid-or oil-based particles from sprays that **do not** also emit harmful vapors. Nuisance-level acid gases such as sulfur dioxide, hydrogen fluoride and/or chlorine. (Nuisance-level acid gas refers to concentrations not exceeding OSHA PEL or applicable government occupational exposure limits, whichever is lower.) Follow all applicable local regulations. For additional information on 3M use recommendations for this class of respirator please consult the 3M Respirator Selection Guide found on the 3M Personal Safety Division (PSD) website at www.3M.com/workersafety or call 1-800-243-4630 in U.S.A. In Canada, call 1-800-267-4414.

Helping to reduce exposure to certain airborne particulates such as coal, silica, iron ore, metal, wood, biological and certain other particles, and liquid or oil based particles from sprays that do not also emit harmful vapors. Nuisance level acid gas relief. (Nuisance level acid gas refers to concentrations not exceeding OSHA PEL or applicable government occupational exposure limits, whichever is lower.) Follow all applicable local regulations. For additional information on 3M use recommendations for this class of respirator, please consult the 3M Respirator Selection Guide found at www.3M.com/respiratorselector or call 1-800-247-3941 in U.S.A. In Canada, call 1-800 267-4414.

Do Not Use For

Do not use for paint spray; vapors; asbestos; sandblasting;, unless nozzle and blast are physically separated from the operator in an exhaust-ventilated enclosure; or particulate concentrations that exceed either 10 times the occupational exposure limit or applicable government regulations, whichever is lower. Do not use for acid gases when concentrations exceed the US OSHA PEL or applicable government occupational exposure limits, whichever is lower. In the United StatesU.S., do not use when the U.S.United States Occupational Safety and Health Administrations (OSHA) substance-specific standards – such as those for arsenic, asbestos, cadmium, lead in the construction industry, or 4,4'-methylene dianiline (MDA) – specify other types of respiratory protection. Do not use when acid gas concentrations exceed the OSHA PEL or other applicable exposure limits, whichever is lower. This respirator does not supply oxygen.

Biological Particles

This respirator can help reduce inhalation exposures to certain airborne biological particles (e.g. mold, *Bacillus anthracis, Mycobacterium tuberculosis*, etc.) but cannot eliminate the risk of contracting infection, illness or disease. OSHA and other government agencies have not established safe exposure limits for these contaminants.

Use Instructions

- 1. Failure to follow all instructions and limitations on the use of this respirator and/or failure to wear this respirator during all times of exposure can reduce respirator effectiveness and **may result in sickness or death.**
- 2. Before occupational use of this respirator, a written respiratory protection program must be implemented meeting all the requirements of OSHA 29 CFR 1910.134 such as training, fit testing, medical evaluation, and applicable OSHA substance specific standards. In Canada, CSA standard Z94.4 requirements must be met and/or requirements of the applicable jurisdiction, as appropriate.

Before occupational use of this respirator, a written respiratory protection program must be implemented meeting all the local government requirements. In the United States, employers must comply with OSHA 29 CFR 1910.134 which includes medical evaluation, training, and fit testing.

- 3. The particles which can be dangerous to your health include those so small that you cannot see them.
- 4. Leave the contaminated area immediately and contact supervisor if dizziness, irritation, or other distress occurs.
- 5. Store the respirator away from contaminated areas when not in use.
- 6. Inspect each respirator before each use to ensure that it is in good operating condition. Examine all the respirator parts for signs of damage including the two headbands, attachment points and noseclip. The respirator should be disposed of immediately upon observation of damaged or missing parts. Filtering facepieces are to be inspected prior to each use to assure there are no holes in the breathing zone other than the punctures around staples and no damage has occurred. Enlarged holes resulting from ripped or torn filter material around staple punctures are considered damage. Immediately replace respirator if damaged. Staple perforations do not affect NIOSH approval.

Inspect respirator before each use to ensure that it is in good operating condition. Examine all the respirator parts for signs of damage including the two headbands, noseclip, and if applicable: nosefoam, valve, and faceseal.

- Ensure two headbands are securely fastened to the respirator.
- For respirators with nosefoam, inspect nosefoam to ensure it is fully adhered to the respirator, not torn, not degraded, and is centered under noseclip.

• Inspect noseclip to ensure it is fully adhered to the respirator and there are no sharp edges protruding from the respirator.

• Inspect the respirator for holes, tears or separated seams.

• For valved respirators, ensure respirator valve diaphragm is present and functioning properly.

• For respirators with adjustable straps, ensure straps maintain tension when donned.

• For respirators with a faceseal, ensure faceseal is fully adhered to the respirator and not torn or degraded.

The respirator should be disposed of immediately upon observation of damaged or missing parts. Filtering facepiece respirators are to be inspected prior to each use to ensure there are no holes in the breathing zone other than the punctures around staples and no damage has occurred. Enlarged holes resulting from ripped or torn filter material around staple punctures are considered damage. Immediately replace respirator if damaged. Small punctures around the staples are normal and do not interfere with the respirator's compliance with NIOSH approval requirements.

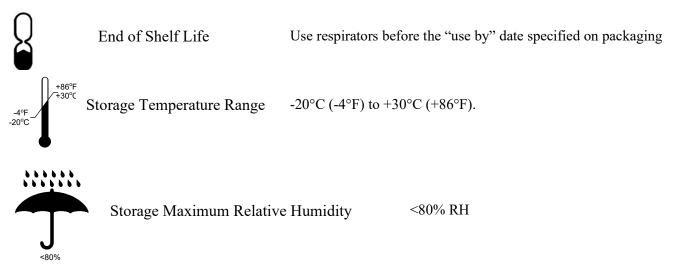
7 Dispose of used product in accordance with applicable regulations.

Use Limitations

- 1. This respirator does not supply oxygen. Do not use in atmospheres containing less than 19.5% oxygen.
- 2. Do not use when particulate concentrations are immediately dangerous to life and health, are unknown or exceed 10 times the permissible exposure limit (PEL) or according to specific OSHA standards or applicable government regulations, whichever is lower. Do not use when acid gas concentrations exceed the OSHA PEL or other applicable exposure limits, whichever is lower.
- 3. Do not alter, abuse or misuse this respirator.
- 4. Do not use with beards or other facial hair or other conditions that prevent a good seal between the face and the sealing surface of the respirator.
- 5. Respirators can help protect your lungs against certain airborne contaminants, however, they will not prevent entry through other routes such as the skin, which would require additional personal protective equipment (PPE).
- 6. This respirator is designed for occupational/professional use by adults who are properly trained in their use and limitations. This respirator is not designed to be used by children.
- 7. Individuals with a compromised respiratory system, such as asthma or emphysema, should consult a physician and complete a medical evaluation prior to use.
- 8. When stored in accordance with temperature and humidity conditions specified below, the product may be used until the "use by" date specified on the packaging.

Storage Conditions and Shelf Life

Before use, store respirators in the original packaging, away from contaminated areas, dust, sunlight, extreme temperatures, excessive moisture and damaging chemicals. When stored in accordance with temperature and humidity conditions specified below, the product may be used until the "use by" date specified on packaging. Always inspect product and conduct a user seal check before use as specified in these *User Instructions*. If you cannot achieve a proper seal, do not enter the contaminated area. See your supervisor.



Time Use Limitations

1. If respirator becomes damaged, soiled, or breathing becomes difficult, leave the contaminated area immediately and replace the respirator.

2. If oil aerosols are present, time use may be limited to 8 hours of continuous or intermittent use. Refer to NIOSH User's Guide, Pub. No. 96-101.

Fitting Instructions

Must be followed each time respirator is worn.

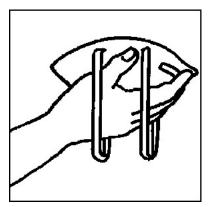




Fig. 1

Fig. 2

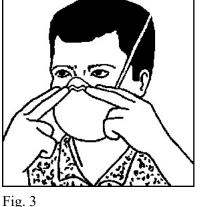






Fig. 4

- 1. Cup the respirator in your hand, with the nosepiece at your fingertips, allowing the headbands to hang freely below your hand (Fig. 1).
- 2. Position the respirator under your chin with the nosepiece up. Pull the top strap over your head resting it high at the top back of your head. Pull the bottom strap over your head and position it around the neck below the ears (Fig. 2).
- 3. Place your fingertips from both hands at the top of the metal nosepiece. Using two hands, mold the nose area to the shape of your nose by pushing inward while moving your fingertips down both sides of the nosepiece (Fig. 3).

! Pinching the nosepiece using one hand may result in improper fit and less effective respirator performance. Use two hands.

4. Perform a User Seal Check prior to each wearing. To check the respirator-to-face seal, place both hands completely over the respirator and exhale (Fig. 4). Be careful not to disturb the position of the respirator. If air leaks around nose, readjust the nosepiece as described in step 3. If air leaks at the respirator edges,

work the straps back along the sides of your head. If you CANNOT achieve a proper fit, DO NOT enter the contaminated area. See your supervisor.

Removal Instructions

See step 2 of *Fitting Instructions* and cup respirator in hand to maintain position on face. Pull bottom strap over head. Still holding respirator in position, pull top strap over head and remove respirator.

NIOSH approved: R95

At least 95% filtration efficiency against solid and liquid aerosols including oils.

WINNAW SERVICES.			3M MINNESOTA, US 300-243-4630	SA Being the second sec	
THIS RESPIRATOR IS APPROVED ONLY IN THE FOLLOWING CONFIGURATION: RESPIRATOR					
TC	PROTECTION1	8246	8247	CAUTIONS AND LIMITATIONS ²	
84A-1350	R95	X	X	ABCJMNOP	
	ate Filter (95%				
filter efficiency l against all partic use restrictions n	ulate aerosols; time				

(replace above logo with updated logo below)



3M ST. PAUL, MN, USA 1-800-243-4630



THIS RESPIRATOR IS APPROVED ONLY IN THE FOLLOWING CONFIGURATION:

TC-	Protection ¹	Respirator			Cautions and Limitations ²
		8240	8246	8247	
84A-1350	R95	Х	Х	Х	ABCJMNOP
1. PROTECTION B95 Particulate Filter (05% filt	or officionav				
R95 Particulate Filter (95% filt					
level) effective against all partic					
time use restrictions may apply					
2. CAUTIONS AND LIMITATION	-				
A - Not for use in atmospheres	0 1	,0			
B - Not for use in atmospheres					
C - Do not exceed maximum us		, , ,			
J - Failure to properly use and r					
M - All approved respirators sh					
N - Never substitute, modify, ad			-		
	and/or maintenance manua		on use and mainter	nance of these respi	rators.
P - NIOSH does not evaluate re	espirators for use as surgical	masks.			

FOR MORE INFORMATION In United States, contact:

Internet: www.3M.com/workersafety

Technical Assistance: 1-800-243-4630

For other 3M products: 1-800-3M-HELPS or 1-651-737-6501

This

3M Personal Safety Division

3M Center, Building 0235-02-W-70 St. Paul, MN 55144-1000 ©202316 3M. All rights reserved.

PSD products are occupational use only.

34-XXXX-XXXX-X